

BART Role in the Region
City of Richmond | December 17, 2024

BART's Safe & Clean Plan

Safety and Security

- Doubled police officer presence systemwide
- Crime is down 15% year to date in 2024

Service Adaptations

Substantially increased evening/weekend service

Clean Rides & Restrooms

- Doubled the rate of train car deep cleaning
- Added restroom and elevator attendants





Next Generation Fare Gates

- Improving Safety and Security
- Taller and stronger to deter fare evasion
- Improve accessibility and reliability with modern equipment and advanced sensors
- Already installed at 11 stations including Richmond Station
- Systemwide installation of 700+ new fare gates by end of 2025





Encampments Under the BART Trackway

- Thank you to the City Manager's Office, Richmond Police Department, and Richmond Fire Department for the collaborative work to keep BART running.
- Together we addressed several sites of recent fires and priority encampments
- Fires under the BART trackways put critical equipment at risk.
- Cold and wet winter weather increase risk of encampment fires.

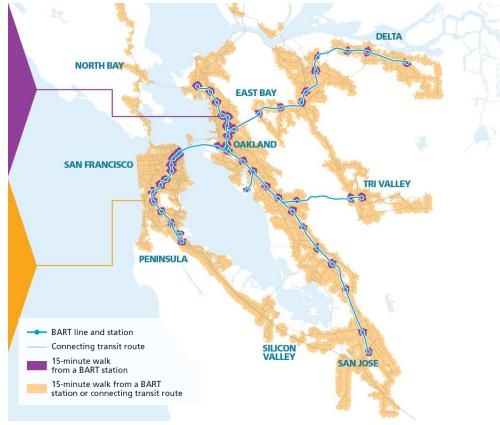




BART Helps Connect Riders with Other Transit Providers like AC Transit

- 87% of regional transfer trips use BART.
- Will begin a regional transfer discount program that could save riders up to \$1,250 year.
- Monthly there are more than 295,000 transfer trips between BART and AC Transit.
- These transfer trips are critical to the fiscal health of local and regional bus operators.

BART PLUS ONE TRANSIT TRANSFER





BART is Committed to Ensuring All Riders Can Access Transit

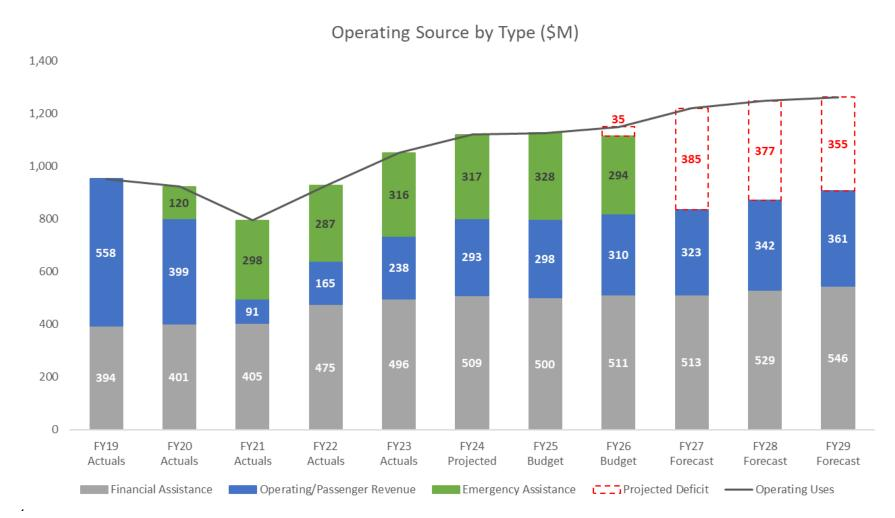
- 50% discount for youth and low-income riders* enrolled in Clipper START.
- 62.5% discount for seniors and people with disabilities.
- Bay Pass pilot for employers to offer monthly transit passes as a commuter benefit.

*Including College Students





BART Funding



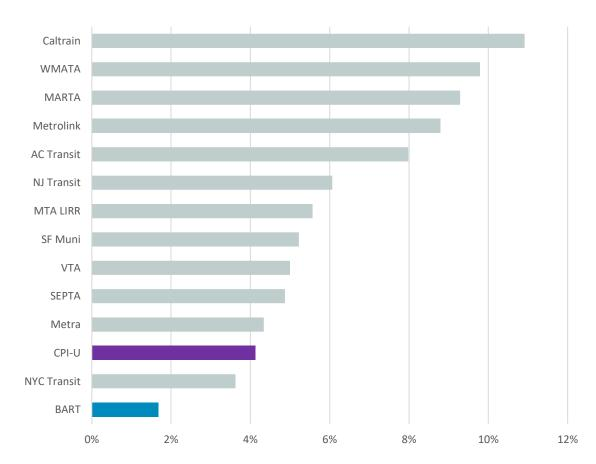
- Pre-pandemic, passenger fares funding over 60% of BART's operating cost.
- BART needs to modernize its funding model to match how other transit systems pay for operations.
- It is no longer sustainable or equitable to require our riders to carry the burden of funding operations.



BART is Controlling Costs and Spending Efficiently

- BART has the best in the nation cost efficiency (operating expenditures per vehicle revenue mile).
- Our costs increased slower than inflation while putting out the best service possible.
- BART is instituting a 5.5% fare increase to keep pace with inflation.
- Our budget crisis is due to remote work and past overreliance on passenger revenue, not high costs.

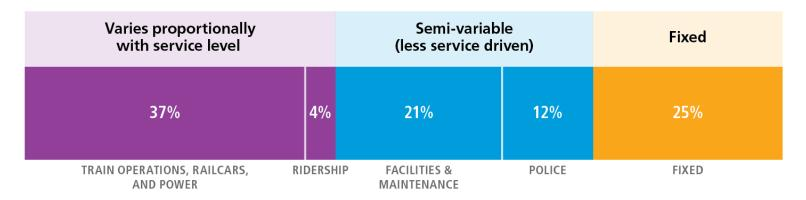
Actual Operating Expense Per Service Hour Growth FY19 - FY23



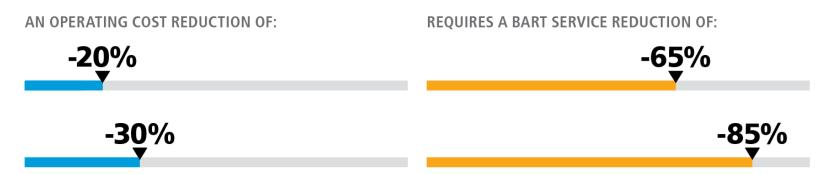


CUTTING BART COSTS WOULD REQUIRE MASSIVE SERVICE REDUCTIONS

BART'S FIXED AND VARIABLE ANNUAL OPERATING COSTS



SERVICE REDUCTIONS REQUIRED FOR OPERATING COST REDUCTIONS

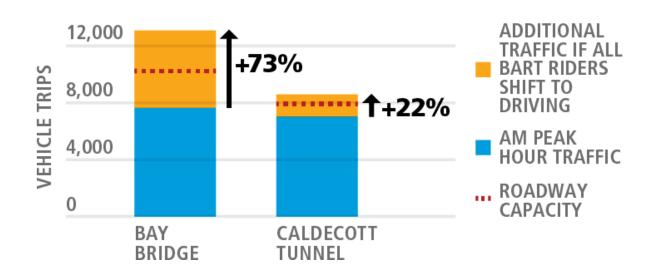




If a Stable Source of Funding Is Not Secured, Service Options Are Terrible

- 60-minute train frequencies
- 9pm system closure
- Station closures
- Eliminate line(s) of service
- No weekend service
- Significantly worse traffic throughout the Bay Area

TRAFFIC WITHOUT BART





Stay Connected!

Bradley Dunn

Manager of Local Government and Community Relations Bradle.Dunn@bart.gov (510) 464-6211

Find us on Social:

X: @SFBART

IG: @SFbayarearapidtransit

@SFBARTable

TikTok: @SFBART

